Modeling the duration of word-final s in English with Naïve Discriminative Learning

Fabian Tomaschek, Ingo Plag, Mirjam Ernestus, R. Harald Baayen

April 20, 2018

Abstract

Recent research on the acoustic realization of affixes has revealed differences between phonologically homophonous affixes, for example the different kinds of final [s] and [z] in English (Plag et al. 2015, Zimmermann 2016). Such results are unexpected and unaccounted for in widely-accepted post-Bloomfieldian itemand-arrangement models (Hockett, 1954) which separate lexical and post-lexical phonology, and in models which interpret phonetic effects as consequences of different prosodic structure. This paper demonstrates that the differences in duration of final S as a function of the morphological function it expresses (non-morphemic, plural, third person singular, genitive, genitive plural, cliticized has, and cliticized is) can be approximated by considering the support for these morphological functions from the words' sublexical and collocational properties. We estimated this support using naive discriminative learning, and replicated previous results for English vowels (Tucker et al., 2018) indicating that segment duration is lengthened under higher functional load, but shortened under functional uncertainty. We discuss the implications of these results, obtained with a wide learning network that eschews representations for morphemes and exponents, for models in theoretical morphology as well as for models of lexical processing.

1 Introduction

1

Many studies have shown that the phonetic realization of words may depend on the morphological structure of the word. For example, Kemps et al. (2005b,a), Blazej and Cohen-Goldberg (2015) showed that free and bound variants of a stem differ acoustically and that listeners make use of such phonetic cues in speech perception. Paradigmatic probability has been demonstrated to influence the duration of linking elements in Dutch compounds (Kuperman et al. 2007) and the frontness of vowels in Russian verbal suffixes (Cohen 2014a). Syntagmatic probability influences the duration of the regular plural suffix in English (Rose 2017), and the duration of third person singular *-s* in English is subject to both syntagmatic and paradigmatic probabilities (Cohen, 2014b). Some studies

 $^{^1\}mathrm{Acknowledgements}$ and supplemenatry material to be added after acceptance of the paper for publication.

have found that the phonetic properties of segments vary according to the strength of the morphological boundary they are adjacent to (e.g. Smith et al. 2012, Lee-Kim et al. 2013), others provided evidence that the duration of affixes is dependent on the segmentability of the affix (e.g. Hay 2007, Plag and Ben Hedia 2018).

Several studies have investigated phonologically homophonous affixes, with quite unexpected results. Ben Hedia and Plag (2017) find that the nasal consonant of the locative prefix *im*- (as in *import, implant*) is shorter than the one in words with negative *in*- (*impossible, impotent*). Plag et al. (2015a) investigated multi-functional word-final [s] and [z] in conversational North American English, using a rather small sample from the Buckeye Corpus with manual phonetic annotation. Plag et al.'s data showed robust differences in the acoustic durations of seven kinds of final [s] and [z] (non-morphemic, plural, third person singular, genitive, genitive plural, clitizied has, and cliticized *is*, henceforth S). Basically the same patterns of durational differences hold for New Zealand English, as shown in a study based on a very large sample with automatic phonetic annotation from the Quakebox Corpus (Zimmermann 2016a). Seyfarth et al. (2017) also find differences in stem and suffix durations in English S-inflected words (e.g. *frees, laps*) compared to their simplex phonologically homophonous counterparts (e.g. *freeze, lapse*).

All of these recent findings challenge traditional models of phonology-morphology interaction and of speech production which postulate that phonetic processing does not have access to morphological information (e.g. Chomsky and Halle 1968b, Kiparsky 1982, Levelt and Wheeldon 1994, Levelt et al. 1999b).

In this paper, we concentrate on word final [s] and [z] (from now on S) in English and address the question of how the differences between the different types of word-final S observed by Plag and colleagues and by Zimmermann can be explained. Plag et al. (2015a) discuss a number of possible explanations for their findings, none of which were found to be satisfactory.

It is well-known from many studies that various (conditional) probabilities predict aspects of the speech signal (e.g. Jurafsky et al. 2001b,c, Bybee 2001, Bell et al. 2003b, Pluymaekers et al. 2005b,a, Bell et al. 2009a, Torreira and Ernestus 2009). In the case of final S, however, the usual measures of experience (lexical frequency, transitional phoneme probability, neighborhood density, bigram frequency, etc.) cannot account for the differences in S duration. As reported by Plag et al., inclusion of these measures in regression models does not render superfluous the factor distinguishing between the different functions realized with S.

In this paper, we follow up on a study by Tucker et al. (2018) which made use of naive discriminative learning to predict the acoustic duration of the stem vowels of English regular and irregular verbs. Naive discriminative learning uses wide learning networks to study the consequences of error-driven learning for language and language processing. These networks make it possible to study in detail the 'functional load' of both sublexical and collocational features for morphological functions such as realized with the English S exponent. The study of Tucker et al. calls attention to two opposing forces shaping the duration of verbs' stem vowels. A high function load, indexed by good network support for a verbs' tense, was found to predict longer vowel duration for the majority of data points. Conversely, when this functional load is fragmentary, in the sense that several different semantic functions are all supported, uncertainty increases and vowel duration is reduced. In what follows, we investigate whether the findings of Tucker et al. generalize and also contribute to clarifying the variation in the duration of S as a function of the morphological function it realizes.

To do so, we proceed as follows. We begin with a more detailed introduction to the duration of S. We then proceed with a corpus study of S in the full Buckeye, extending and replicating the results of the original Plag et al. study. This is followed by an introduction to naive discriminative learning and the network statistics such as activation or activation diversity that we use to predict the duration of S. Application of these measures to the Buckeye data shows that indeed these measures provide improved prediction accuracy. We conclude with a discussion of the theoretical implications of this result, which is non-trivial as it is obtained with a computational model that eschews form units such as morphemes or exponents and instead estimates functional load directly from low-level form features.

2 Final S in English

Homophony has attracted considerable attention in recent years as a testbed for theories of the mental lexicon. Research on lexemes has shown that homophonous lexemes show striking phonetic differences (e.g. Gahl 2008a, Drager 2011). Gahl (2008) investigated the acoustic realization of 223 supposedly homophonous word pairs such as *time* and *thyme* and found that, quite consistently, the more frequent members of the pairs, e.g. *time*, are significantly shorter than the corresponding less frequent ones, e.g. *thyme*. This can be taken as evidence that two homophonous lexemes cannot be represented exclusively by one identical phonological form with information on their combined frequency, but that the individual frequencies must be stored with the respective lemmas and have an effect on their articulation. Similarly, Drager (2011) found that the different functions of *like* go together with different acoustic properties. Whether *like* is used as an adverbial, as a verb, as a discourse particle, or as a quotative lexeme has an effect on several phonetic parameters, i.e. the ratio of the duration of /l/ to vowel duration, on the pitch level and on the degree of monophthongization of the vowel /ar/. These fine differences indicate that homophony of two or more lemmas at the phonetic level may not exist.

Similar findings seem to hold for stems or affixes. Thus, Kemps et al. (2005b) provide evidence that free and bound variants of a base (e.g. *help* without a suffix as against *help* in *helper*) differ acoustically, even if no morpho-phonological alternations apply. Furthermore, these authors show, probably contrary to what most structural linguists would expect, that Dutch and English listeners make use of such phonetic cues in speech perception (see also Kemps et al. 2005a). Smith et al. (2012) found acoustic differences (in durational and amplitude measurements) between morphemic and non-morphemic initial *mis*- and *dis*- (as in, e.g., *distasteful* vs. *distinctive*).

The homophony of morphemic sounds and their non-morphemic counterparts in English have also been investigated for some time. Walsh and Parker (1983) tested plural /s/ against non-morphemic /s/, while Losiewicz (1992) looked at the past tense allomorphs /t/ and /d/. Both of these early studies found differences in duration between morphemic and non-morphemic sounds, but the studies suffer seriously from various methodological shortcomings concerning experimental setup, insufficient inclusion of important covari-

ates, and, from today's perspective, unsatisfactory statistical analyses.²

More recently, Plag and colleagues investigated final S in a sample of 644 English words (segmented manually) from the Buckeye speech corpus (Plag et al. 2015). They measured the absolute duration of S in non-morphemic /s/ and /z/, and of six different English /s/ and /z/ morphemes (plural, genitive, genitive plural, and 3rd person singular, as well as cliticized forms of *has* and *is*), as well as their relative duration (i.e. the ratio of S duration and whole word duration). As the present study is primarily geared towards explaining the findings of that study, we will look at them in more detail.

The authors used regression models that predicted the absolute or relative duration of S based on the type of morpheme and a number of covariates that are known to influence segmental durations, such as local speech rate, stem duration, base frequency, previous mention, bigram frequency, neighborhood density, the number of consonants in the rhyme before the final S, the voicing of S, the following phonetic context, and the position of the word in the utterance.

In general, there are fewer significant contrasts between the different morphological categories for voiced than for unvoiced realizations of S, which is partly due to lack of statistical power (the voiced subset is quite small) and partly due to the fact that the voiced instances are usually shorter, which makes it more difficult to find significant differences. Still, there are four significant contrasts for voiced realizations: 3rd person singular [z] is shorter than plural, genitive and genitive-plural [z], and plural [z] is significantly longer than the voiced *is* clitic.

For unvoiced S, there are 10 significant contrasts (out of 21 possible possible pair-wise contrasts). In this subset, non-morphemic S is longer than all types of morphemic S. The two suffixes (plural and 3rd person singular) are shorter than non-morphemic S, but longer than the two clitics of *has* and *is*. The clitics are significantly shorter than 3rd person singular S and plural S.

With relative durations, there are even more significant contrasts (eight for /z/ and twelve for /s/), patterning similarly to the absolute duration differences, i.e. contrasts between plural and the rest for voiced realizations, and between non-morphemic, suffixal and clitic S for unvoiced realizations.

In another study of conversational speech, Zimmermann (2016a) found phonetic effects in New Zealand English that are very similar to those of Plag et al. (2015). The same durational contrasts were found, plus a few more. Zimmermann's results were based on a very large sample of over 6900 automatically segmented words from the Quakebox Corpus (Walsh et al., 2013).

In summary, both Plag et al. (2015) and Zimmermann (2016) have found rather complex patterns of durational differences between different types of S in conversational speech.³ The differences vary with the voice feature of the S, with voiced realization

 $^{^{2}}$ In fact, a reanalysis of both data sets using mixed effect regression and additional covariates showed that the data do not bear out the effects that the authors claimed they did.

³In a recent experimental study, Seyfarth et al. (2017) investigated homophone pairs and found suffixal [s] and [z] to be longer than non-morphemic [s] and [z] in otherwise homophonous monosyllabic word pairs. This seems to contradict the findings from the conversational speech data. However, 20 out of the 26 stimuli pairs had final [z], and not [s], and 16 out of the 26 stimuli were plurals. This means that the majority of the morphemic stimuli were voiced plurals. Interestingly, both Plag et al. (2015) and Zimmermann (2016) find that voiced plural S is indeed significantly longer than non-morphemic voiced S, which is in line with Seyfart et al.'s results for this constellation of voicing and morphemic status.

showing different contrasts between different types of S than unvoiced realizations. In their theoretical discussion, the authors show that no extant theory can account for these facts. Strictly feed-forward models of speech production (such as Levelt et al. 1999b) or theoretical models of morphology-phonology interaction (e.g. Kiparsky 1982, Bermúdez-Otero 2018) rely on the distinction of lexical vs. post-lexical phonology and phonetics, and they exclude the possibility that the morphemic status of a sound influences its phonetic realization since this information is not available at the articulation stage.

Prosodic phonology (e.g. Nespor and Vogel 2007) is a theory in which prosodic constituency can lead to phonetic effects (see, for example, Keating 2006, Bergmann 2015). However, this approach is unable to explain the patterning of the contrasts, too, since most of the durational contrasts cannot be attributed to differences in prosodic configurations.

It is conceivable that exemplar models (e.g. Goldinger 1998, Bybee 2001, Pierrehumbert 2001, 2002, Johnson 2004a, Gahl and Yu 2006) may be able to accommodate the findings, but without an open-source implementation, it is not possible to test formally whether this is indeed the case.

It is presently unclear how the observed differences can be accounted for. In this paper we investigate whether these differences can be understood as a consequence of error-driven learning of words' segmental and collocational properties. In order to do so, we first extend Plag et al. original study, which was based on a small and manually segmented sample from the Buckeye corpus, to the full Buckeye corpus. After replicating the differences in S duration, we introduce naive discriminative learning, and train a wide learning network on the Buckeye corpus. Three measures derived from the resulting network are found to be predictive for S duration, and improve on a statistical model that includes a factor for the different functions that can be realized with S. We conclude with a discussion of the implications of our modeling results for theoretical morphology and models of lexical processing.

3 S duration in the Buckeye corpus

Plag et al. (2015b) based their investigation on a sample from the Buckeye corpus. The Buckeye Corpus is a corpus of conversational speech containing the recordings from 40 speakers in Columbus, Ohio, speaking freely with an interviewer. The corpus provides orthographic transcriptions as well as wide and narrow time-aligned phonetic transcriptions at the word and segment level. We redid the analysis of Plag et al. (2015b) on the full Buckeye corpus, using the segmentations that this corpus makes available.

We extracted all words which end in [s] or [z], resulting in a total of 34559 S segments, 12126 of which were voiced. Extraction was based on the narrow phonetic transcription. Information about the grammatical status of a given S instance was coded automatically on the basis of the part-of-speech information of the target word and the following word as provided in the corpus.

For this substantially larger dataset, a Box-Cox analysis indicated a logarithmic transformation of S duration. The predictor of interest is the morphological function that the S exponent realizes (EXPONENTFOR), with levels non-morphemic, 3rdsg, gen, has/is, pl-gen, plural, and non-morphemic as reference level. Unlike Plag et al. (2015b), we collapsed the *has* and *is* clitics into one class, as it is not possible to differentiate between the two by means of automatic pre-processing.

Following Plag et al. (2015b), we included several predictors as controls. A factor VOICING (with levels voiced and unvoiced) was implemented indicating whenever a periodic pitch pulse was present in more than 75 percent of the duration of the segment. A factor MANNERFOLLOWING coded for the manner of articulation of the segment following S (levels absent, approximant, fricative, nasal, plosive, vowel). Random intercepts for SPEAKER and WORD were also included. A factor CLUSTER with levels 1, 2 and 3 was included to control for the number of consonants in the coda, where 1 equals to a vowel-S sequence. Two covariates were included, the local speech rate and the duration of the base word. Speaking rate was calculated by dividing the number of syllables in a phrase by the duration of that phrase. As in the Plag et al. study, base word duration was strongly correlated with word frequency (Spearman-rank correlation r = -0.69), and to avoid collinearity in the tested data, frequency was not included as predictor (see Tomaschek et al. 2017 for effects of collinearity in regression analyses). We used linear mixed-effect regression as implemented in the **Imer** package (version: 1.1-12 Bates et al., 2015), using treatment coding for all factors.

Table 1: Coefficients and associated statistics for the mixed-effects model fit to the log-transformed duration of S, using the full Buckeye corpus.

	Estimate	Std. Error	df	t value
Intercept	-1.52	0.02	148.39	-69.93
ExponentFor = 3rdSg	-0.10	0.02	1372.72	-5.65
ExponentFor = GEN	-0.15	0.03	5647.45	-5.46
ExponentFor = has/is	-0.15	0.02	1416.32	-7.33
ExponentFor = PL-GEN	-0.12	0.11	5778.72	-1.08
ExponentFor = plural	-0.10	0.01	1380.73	-8.98
Voicing = unvoiced	0.23	0.01	28924.37	35.66
Cluster = 2	-0.19	0.01	5778.52	-26.03
Cluster = 3	-0.29	0.01	6103.94	-19.73
MannerFollowing = app	-0.31	0.01	28822.04	-37.63
MannerFollowing = fri	-0.52	0.01	28900.28	-71.39
MannerFollowing = nas	-0.47	0.01	28872.42	-31.94
MannerFollowing = plo	-0.51	0.01	28906.19	-72.46
MannerFollowing = vow	-0.43	0.01	28909.55	-62.94
LocalSpeechRate	-0.08	0.00	28837.16	-38.43
BaseDuration	0.19	0.01	16193.21	32.88

Table 1 presents the estimates of the coefficients of the model and the corresponding standard errors and t-values. We used the Tukey HSD test to establish which morphological functions differed in mean duration. Compared to monomorphemic words ending with S, S duration was shorter when S realized PLURAL, 3RDSG, GEN, HAS/IS. Plag et al. observed a difference as well for genitive plurals, but for the full Buckeye this contrast was not supported. Furthermore, as in the study of Plag et al., the S was articulated with shorter duration when realizing HAS or IS compared to when it realizes plurals or the third person singular. Plag et al. observed an interaction of EXPONENTFOR by VOICING, but

this interaction did not replicate for the enlarged dataset. The differences between the present analysis and that of Plag et al. have two possible sources. First, Plag et al. manually inspected all data points and curated the automatic annotations and segmentations where necessary. By contrast, we followed the annotations and segmentations provided by the Buckeye corpus. Second, by considering the full corpus, the present analysis is somewhat more robust against spurious small-sample effects. For instance, in the dataset of Plag et al., there were only 81 voiced S tokens, as opposed to 563 voiceless S tokens.

Table 2 summarizes a comparison of the significant contrasts for unvoiced S in Plag et al.'s small sample with those found in the full corpus used here. Apart form one contrast, all contrasts are significant in both data sets.

	S	PL	3RDSG	GEN	HAS/IS	PL-GEN
S PL 3RDSG GEN HAS/IS PL-GEN		yes	yes	yes	yes yes yes	no

Table 2: Significant contrasts for unvoiced S in Plag et al.'s small sample and the present replication study (see table 1). 'Yes', indicates an effect found in both studies, 'no' indicates an effect found only in the small sample, for alpha < 0.05 (under Tukey's HSD).

Two things are important to note. First, the main finding of Plag et al. (2015b) is the difference in duration between unvoiced non-morphemic S (longest), clitic S and suffix S (shortest). This difference is also found in the larger data set with automatic annotation. Second, while in the Plag et al. data set there was a difference in duration between voiced and unvoiced S, this difference is no longer present in the larger data set. The most plausible reasons for this is that the subset of voiced S in Plag et al.'s data set was quite small (only 81 tokens, as against 563 unvoiced tokens), which may have led to unreliable estimates for this subset.

To summarize, we have replicated Plag et al. (2015b)'s main findings for a much larger data set derived from the same speech corpus. However, we still lack an explanation for the durational patterns observed. In the next following sections we will provide such an explanation, arguing that durational variation in word-final S is chiefly influenced by how strongly the final S is associated with its morphological function as a result of learning. In what follows, we address the question of whether naive discriminative learning can shed further light on why these durational differences arise.

4 Naive Discriminative Learning

Naive discriminative learning (NDL) is a computational modeling framework that is grounded in simple but powerful principles of discrimination learning (Ramscar and Yarlett, 2007, Ramscar et al., 2010, Baayen et al., 2011, Rescorla, 1988). The general cognitive mechanisms assumed in this theory have been shown to be able to model a number

of important effects observed in animal learning and human learning, for example the blocking effect (Kamin 1969) and the feature-label ordering effect (Ramscar et al. 2010). NDL has recently been extended to language learning and language usage, and several studies have shown that it can successfully model different morphological phenomena and their effects onto human behavior, e.g. reaction times in experiments investigating morphological processing (e.g. Baayen et al. 2011, Blevins et al. 2016, see Plag 2018: section 2.7.7 for an introduction).

Discriminative learning theory rests on the central assumption that learning results from exposure to informative relations among events in the environment. Humans (and other organisms) use these relations, or 'associations', to build cognitive representations of their environments. Crucially, these associations (and the resulting representations) are constantly updated on the basis of new experiences. Formally speaking, the associations are built between features (henceforth cues) and classes or categories (henceforth outcomes) that co-occur in events in which the learner is predicting the outcomes from the cues. The association between cues and outcomes is computed mathematically using the so-called Rescorla-Wagner equations (Rescorla and Wagner, 1972, Wagner and Rescorla, 1972, Rescorda, 1988:see Appendix A for a technical description). The equations work in such a way that the association strength or 'weight' of an association between a cue and an outcome increases with every time that this cue and outcome co-occur. Importantly, this association weight decreases whenever the cue occurs without the outcome being present in a learning event. During learning, weights are continuously recalibrated. At any stage of learning, the association weight between a cue and an outcome can be conceptualized as the support which that specific cue can provide for that specific outcome given the other cues and outcomes which had been encountered during the learning history.

Let us look at an example of how our understanding of the world is constantly modulated by the matches and mismatches between our past experiences and what we actually observe. Our example is a phenomenon known as 'anti-priming' found by Marsolek (2008). He presented speakers with sequences of two pictures, and asked these speakers to say the name of the second picture. The critical manipulation was implemented in the first picture, which could be either similar to some extent to the target picture (e.g., grand piano, followed by table), or unrelated (e.g., orange followed by table). In contrast to typical priming findings, Marsolek observed that speakers responded more quickly for unrelated pairs compared to related pairs. This 'anti-priming' – caused by prior presentation of a related picture – follows straightforwardly from the learning rule of Rescorda and Wagner (1972). The weights of visual features (i.e. the cues) that are shared by grand*piano* and *table*, such as having legs and a large flat surface, are strengthened for *grand piano* but weakened for *table* when the picture of the grand piano is presented. Slower response times in this case of anti-priming are a direct consequence of critical features losing strength to *table* compared to cases in which a visually unrelated prime, such as an orange, had been presented.

Taking a morphological example, the association of the phonological string aiz with a causative meaning ('make') in English would be strengthened each time a listener encounters the word *modernize*, and weakened each time the listener hears the words *size* or *eyes*. The association strengths resulting from such experiences influence language processing in both production and comprehension.

Technically, the mathematical engine of NDL, i.e. the Rescorla-Wagner equations,

is an optimized computational implementation of error-driven discrimination learning. This engine can be viewed as implementing 'incremental regression' (for a nearly identical algorithm from physics see Widrow and Hoff (1960) and for a Bayesian optimized algorithm, Kalman (1960)). NDL was first applied to large corpus data and used to study chronometric measures of lexical processing by Baayen et al. (2011). An extension of the learning algorithm is reported in Sering et al. (2018b). Implementations are available both for R (Shaoul et al., 2014) and Python (Sering et al., 2018a).

Other approaches to learning are available, for instance the Bayesian model presented in Kleinschmidt and Jaeger (2015). Where NDL comes into its own, compared to models based in probability theory, is when there are thousands or tens of thousands of different features (cues) that have to be learned to discriminate equally large numbers of classes (outcomes). Cues compete for outcomes in often unforeseeable ways reminiscent of chaotic systems, which is why it is a truly daunting challenge to capture the dynamics of such systems with probabilities defined over hand-crafted hierarchies of units (i.e. with probabilistic statistics). Errors at lower levels of the hierarchy tend to propagate to higher levels, and render the performance of such models less than optimal. This is why in computational linguistics, there is a strong movement in the direction of end-toend models which by-pass the engineering by hand of intermediate representations using neural networks.

NDL adopts this end-to-end approach, but does not make use of the deep neural networks of machine learning, but instead makes use of the simplest possible network architecture, with just an input layer and an output layer, without any hidden layers. NDL thus offers a simple method for assessing the consequences of discrimination learning that has hardly any free parameters (namely, only a learning rate, typically set to 0.001, and the maximum amount of learning λ , set to 1.0). Consequently, once the representations for the input and output layer of the network have been defined, and learning rate and λ have been set, its performance is determined completely by the corpus on which it is trained.

NDL also differs from standard applications of neural networks in machine learning in that it uses very large numbers of input and output features. We therefore refer to the NDL networks as 'wide learning' networks. The weights of these networks are updated incrementally by applying the learning rule of Rescorla and Wagner to so-called learning events. Learning events are defined as moments in learning time at which a set of cues (features) and a set of outcomes (classes) are evaluated jointly. Association weights between cues and outcomes are strengthened for those outcomes that were correctly predicted, and weakened for all other outcomes. For technical details, see Milin et al. (2017b) and Sering et al. (2018b), for a simple introductory implementation see Plag (2018:section 7.4.4).

This approach to simulate language learning has proved useful for, e.g., modeling child language acquisition (Ramscar et al., 2010, 2011, 2013a,b), for disentangling linguistic maturation from cognitive decline over the lifespan (Ramscar et al., 2014, 2017), for predicting reaction times in the visual lexical decision task (Baayen et al., 2011, Milin et al., 2017b) and self-paced reading (Milin et al., 2017a), as well as for auditory comprehension (Baayen et al., 2016b, Arnold et al., 2017). The computational model developed by Arnold et al. is based on a wide learning network that has features derived automatically from the speech signal as input. This model outperformed off-the-shelf deep learning models on single-word recognition, and shows hardly any degradation in performance when presented with speech in noise (Shafaei Bajestan and Baayen, 2018).

By adopting an end-to-end approach with wide learning, naive discriminative learning approaches morphology, the study of words' forms and meanings, from a very different perspective than the standard post-Bloomfieldian hierarchical calculus based on phonemes, morphemes, and words. The relation between form and meaning is addressed directly, without intervening layers of representations. In what follows, we will make use of wide learning networks primarily as a convenient tool from machine learning. In the discussion section, we will briefly return to the question of the implications of successful end-to-end learning for morphological theory.

The present study follows up on Tucker et al. (2018), who used NDL to predict the duration of stem vowels of regular and irregular verbs in English in the Buckeye corpus. Their wide learning network had diphones as cues, and as outcomes both content words (or more specifically, pointers to the meanings of content words) and morphological functions (such as plural or clitic *has*). In what follows, we refer to these pointers to meanings/functions as lexomes (see Milin et al., 2017b: for detailed discussion). Tucker et al. observed that prediction accuracy of statistical models fit to vowel duration improved substantially when classical predictors such as frequency of occurrence and neighborhood density were replaced by predictors grounded in naive discriminative learning.

Following their lead, we implemented a network that has morphological function lexomes as outcomes, but restricted these to those that are implicated with English word-final S: CLITIC, GENITIVE PLURAL, GENITIVE SINGULAR, PLURAL NOUN, SINGU-LAR NOUN, THIRD PERSON VERB, VERB, VERB PARTICIPLE, PAST-TENSE VERB,, and OTHER. The number of morphological functions is larger than that examined in the original Plag et al. study, as we also include forms such as *pass* for past tense or participle *passed* where the S is word-final as a result of reduction.

The findings by Tucker et al. (2018) indicate that speakers have to balance opposing forces during articulation, one that seeks to lengthen parts of the signal in the presence of strong bottom-up support and one that seeks to shorten them in case of high uncertainty. To parameterize these forces, we derived three different quantitative measures from the NDL wide learning network which are used as predictors of S duration: the S lexomes' activations, their priors, and their activation diversities. We will discuss each in turn.

A lexome's activation gauges the bottom-up support for that lexome given the cues in the input. The activation for a given lexome is obtained simply by summation of the weights on the connections from those cues that are instantiated in the input to that outcome. It thus is a measure of the cumulative evidence in the input.

A lexome's prior is a measure of baseline activation. It is obtained by calculating the L1-norm (i.e. the sum of the absolute values) of the vector of the weights of all cues to the pertinent lexome outcome. ⁴ The prior can be understood as a measure of network entrenchment. It is a network statistic that is independent of the input that captures long-term default expectations.

Finally, a lexome's activation diversity is a measure of the extent to which the input

⁴The L1-norm is related to the L2-norm, which is the Euclidean distance. For example, the Euclidean distance for the vector (-3, -4) is 5 (by Pythagoras), but the L1-norm is 7, the distance traveled from the origin to the point (-3,-4) when movement is possible only along the horizontal axis or along the vertical axis.

makes contact with the lexicon. Activation diversity is obtained by first calculating the activations for all outcomes, and then calculating the L1-norm for the resulting vector of activations. One can think of this measure as quantifying the extent to which the cues in the input perturb the state of the lexicon. If the cues were to support only the targeted outcome, leaving all other outcomes completely unaffected, then the perturbation of the lexicon would be relatively small. However, in reality, learning is seldom this crisp and clear-cut, and the states of outcomes other than the targeted ones are almost always affected as well. In summary, the more the lexicon as a whole is perturbed, the greater the uncertainty about the targeted lexomes will be.

Tucker et al. (2018) observed that vowel duration decreased with activation diversity. When uncertainty about the targeted outcome increases, acoustic durations decrease (see also for further examples of shortening under uncertainty Kuperman et al. (2006) and Cohen (2014b). Arnold et al. (2017) observed, using an auditory word identification task, that words with low activation diversity (i.e., with short vectors that hardly penetrate lexical space) were quickly rejected, whereas words with large activation diversity (i.e., with long vectors that reach deep into lexical space) were more likely to be identified, but at the cost of longer response times.

Tucker et al. used diphones derived from the phonetic transcription of the Buckeye speech to predict vowel duration. It is noteworthy that the direction of learning, from diphone cues to lexome outcomes, is exactly opposite to the flow of processing from conceptualization to articulation in the WEAVER model (Levelt et al., 1999a) and the model of Dell (1986b). Nevertheless, the present architecture is well motivated, for several reasons.

First, NDL makes the simplifying assumption that each outcome is modeled independently from all other outcomes. This assumption motivates why NDL is referred to as *naive* discriminative learning. Because outcomes are independent, we can zoom in on a simple network with multiple cues and only one outcome without loss of generality. If this outcome is a diphone, and the cues are lexomes, then the assumption is that the presence or absence of a diphone in a word is determined by combinations of words, i.e., by the way words pattern in utterances and collocations. This clashes with the general intuition that the (di)phones of a word are a property of that word and not a property of combinations of words. By contrast, if the outcome is a lexome and the cues are diphones, we capture the intuition that words are discriminated by their (di)phones.

Second, in the case in which learning events consist of single words, predicting the diphone cues from a single lexome results in learning the relative frequencies with which word-diphone pairs occur (cf. Ramscar et al., 2010). It is only when multiple cues, that occur across the word forms of many different lexomes, are used to predict lexomes that the network learns to discriminate between lexomes given the cues. This is why the production network in the model for reading out loud by Hendrix (2015) is trained from sound to meaning rather than from meaning to sound.

Third, any production system must have some form of feedback control so that the sensory consequences of speaking can be evaluated properly. Without such feedback, which comprises sensory feedback from the articulators as well as proprioceptive feedback from hearing one's own speech, learning cannot take place (see Hickok, 2014:for detailed discussion). For error-driven learning to be at all possible, distinct articulatory and acoustic targets must be set up before articulation, against which the feedback from

the articulatory and auditory systems can be compared. In what follows, the diphone outcomes are a crude approximation of the speaker's acoustic targets, and the connections from the diphones to the lexomes are part of the speech control loop (see Hickok, 2014:for further discussion of this control loop).

Tucker et al. (2018) observed that prediction accuracy decreases when instead of using the diphones in the transcription of what speakers actually said, the diphones in the dictionary forms are used. We therefore worked with diphones derived from the actual speech. However, we considered a broader range of features as cues.

Several studies that made use of discriminative learning worked with two networks, one predicting lexomes from form cues, and the other predicting lexomes from lexomes (Baayen et al., 2016b, Milin et al., 2017a,b, Baayen et al., 2016a). Similarity between vectors in lexome-to-lexome networks, typically evaluated with the cosine similarity measure, reflect semantic similarity as in standard distributional models of semantics (Landauer and Dumais, 1997, Lund and Burgess, 1996, Shaoul and Westbury, 2010, Mikolov et al., 2013). Just as for form-to-lexome models, activations, priors, and activation diversity measures can be calculated for lexome-to-lexome models. The lexome outcomes of form-to-lexome models are conceptualized as pointers to the semantic vectors in the lexome-to-lexome models.

Instead of using predictors from both form-to-lexome and lexome-to-lexome models, the present study opted for an exploratory single network approach in which cues and outcomes could comprise both triphones and lexomes. Just as in models for distributional semantics, we placed an n-word window around a given target word with S, and restricted cues and outcomes to features within this window. We created a total of 38 NDL networks, varying window size and the features selected for cues and outcomes. Table 3 illustrates different choices for cues and outcomes, given the phrase the small dogs bark at the cat, where dogs is the pivotal word carrying S. Examples 1, 2 and 5 illustrate models in which lexomes are outcomes, examples 3-4 have diphones as outcomes. Example 1 has only diphones as cues, this model is a standard form-to-lexome network. Example 2 has lexomes as cues and lexomes as outcomes, this is a standard lexome-to-lexome network. Model 3 seeks to predict diphones from lexomes. Given the experiences of Hendrix (2015), this model is expected to underperform. The same holds for model 4, which adds diphones as cues. However, model 5 is again of more interest as it combines lexome cues and diphone cues to predict lexome outcomes; here the singular and plural lexomes of *dog*, and the plural lexome.

 Cues
 Outcomes

 1
 TC @s sm m6 61 1d dO Og gz zb ba ar rk k@ @t
 DOGS DOG PLURAL

Table 3: Possible cue-outcome configurations for the phrase the small dogs bark at the

2	THE SMALL DOGS BARK AT	DOGS DOG PLURAL
3	THE SMALL DOGS BARK AT	ld dO Og gz zb
4	THE SMALL DOGS BARK AT	
	T@ @s sm m6 61 ld dO Og gz zb ba ar rk k@ @t	ld dO Og gz zb
5	THE SMALL DOGS BARK AT	
	T@ @s sm m6 61 ld dO Og gz zb ba ar rk k@ @t	DOGS DOG PLURAL

The total of 38 networks is a result of different window sizes and different selections of features for cues and outcomes. Models were trained by moving different word windows across the Buckeye corpus⁵. The window was moved across the corpus such that each word token was in the center of the window once. Consequently, a given S word will have occurred in each of the positions in the window. Each window provided a learning event at which prediction accuracy was evaluated and connection weights were recalibrated. Outcomes of special interest are the lexomes representing the morphological functions of the S: CLITIC, GENITIVE PLURAL, GENITIVE SINGULAR, PLURAL NOUN, SINGULAR NOUN, THIRD PERSON VERB, VERB, VERB PARTICIPLE, PAST-TENSE VERB, and OTHER.

We then used random forests (as implemented in the **party** package for R) to clarify which predictors derived from these networks had the largest variable importance. The optimal network that emerged from this analysis is the one with the 5-words window and the structure of example 5. Critical lexomes were predicted from all lexomes and all diphones within a 5-word window centered on the target word. As expected, models predicting diphone outcomes from lexome and or diphone cues underperformed. Given the literature on conditional probabilities for upcoming (or preceding) information (Jurafsky et al., 2002, Pluymaekers et al., 2005b, Tremblay et al., 2011, Bell et al., 2009b), such as the probability of the current word given the next word, we included in our survey of cue and outcome features windows of size three, with the target word in either first or second position. The corresponding networks lacked precision compared to the above network trained on learning events of five words⁶. The latter network is also sensitive to co-occurrence of the target word with the preceding and upcoming word, but it is sensitive as well to co-occurrence with words further back and further ahead in time.

In the light of the literature on boundary strength and its consequences for lexical processing (Seidenberg, 1987, Weingarten et al., 2004, Hay, 2002, 2003, Hay and Baayen, 2002), we considered separately the activation and activation diversity calculated for the diphone straddling the boundary between stem and S on the one hand, and the activation and activation diversity calculated from all other remaining cues (lexomes and diphones). This resulted in a total of 5 predictors:

- 1. PRIORMORPH: the prior (L1-norm) for weights from a cue set to a word's inflectional lexome.
- 2. ACTFROMBOUNDARYDIPHONE: the activation of an inflectional lexome by the boundary diphone.
- 3. ACTFROMREMAININGCUES: the activation of an inflectional lexome by all other (lexome and diphone) cues.

⁵The learning rate $\alpha\beta$ was set to 0.001 and λ was set to 1.0; these are the default settings, and these parameters were never changed.

⁶For instance, we compared statistical models using the predictors derived from the model with a fiveword window with statistical models with predictors derived from models using three-word windows, with the target word either at the left or at the right position. Statistical models with measures derived from the NDL networks based on three-word windows performed worse, with larger ML-scores (+ 23.31 / +83.16) than the statistical model based on the network model trained with a five-word window. We also tested the performance of a statistical model based on an NDL network trained with a five-word window, but using only the diphones but not the words. The resulting statistical model yielded a higher ML-score as well (+ 160.16). These three alternative mixed models had as many degrees of freedom as the five-word model (31), hence all these alternative models underperformed in terms of goodness of fit.

- 4. ACTDIVFROMBOUNDARYDIPHONE: the activation diversity calculated over the vector of activations over all inflectional lexomes of S, given the boundary diphone as cue.
- 5. ACTDIVFROMREMAININGCUES: the activation diversity, again calculated over the vector of activations of all inflectional lexomes, but now using the remaining cues in the learning event.

There are nine values that PRIORMORPH can assume, one value for each of the nine inflectional lexomes that we distinguished (CLITIC, GENITIVE PLURAL, GENITIVE SINGU-LAR, PLURAL NOUN, SINGULAR NOUN, THIRD PERSON VERB, VERB, VERB PARTICIPLE, PAST-TENSE VERB, and OTHER). The boundary diphone will usually differ from word to word depending on the stem-final consonant and the specific realization of the S. For any specific boundary diphone, there are again nine possible values of ACTFROMBOUND-ARYDIPHONE and ACTDIVFROMBOUNDARYDIPHONE, one for each inflectional lexome. For a given target word, e.g., *dogs*, we consider the activation and activation diversity, given [gz] as cue, for the corresponding inflectional outcome, here NOUN PLURAL. The values of ACTFROMREMAININGCUES and ACTDIVFROMREMAININGCUES depend on the words that happen to be in the moving window, and hence their values vary from token to token. In this way, each target word was associated with five measures for its inflectional lexome.

Although the prior, activation, and activation diversity measures have been found to be useful across many studies, there is considerable uncertainty about how they might predict the duration of English S.

With respect to PRIORMORPH, the general strong correlation of NDL priors with word frequency would suggest, given the many studies reporting durational shortening for increasing frequency (see, e.g., Zipf, 1929, Jurafsky et al., 2001a, Bell et al., 2003a, Gahl, 2008b), that a greater PRIORMORPH correlates with shorter S duration. However, recent findings emerging from production studies using electromagnetic articulography suggest that a higher prior (or frequency of occurrence) might predict increased rather than decreased S duration: Tomaschek et al. (2018b) observed that, other things being equal, greater frequency enables speakers to execute articulatory gestures with more finesse, in parallel to the general finding that motor skills improve with practice. It is also possible that PRIORMORPH will not be predictive at all, as Tucker et al. (2018) did not observe an effect of the prior for stem vowel duration.

For the activation measures (ACTFROMBOUNDARYDIPHONE and ACTFROMREMAIN-INGCUES), our expectation is that a greater activation will afford durational lengthening. Arnold et al. (2017) observed, using an auditory word identification task, that a greater activation corresponded to higher recognition scores. Since a higher signal to noise ratio is expected to give rise to improved recognition rates, the prediction follows for English S that when the activation is higher, there must be more signal compared to noise, and this higher signal to noise ratio is, for a fricative such as S, likely to realized by lengthening. This is indeed what Tucker et al. (2018) observed for vowel duration in regular verbs: As activation increased, the duration of the stem vowel increased likewise.

Turning to the activation diversity measure, here Tucker et al. (2018) observed a strong effect, with larger activation diversity predicting shorter duration. This result fits well with the finding of Arnold et al. (2017) that in auditory word identification, words

with a low activation diversity elicited fast negative responses, whereas words with higher activation diversity had higher recognition scores that came with longer decision times. In fact, the activation diversity measure can be understood as a measure of lexicality: a low lexicality is an index of noise, whereas a high lexicality indicates that the speech signal is making contact with possibly many different words. The other side of the same coin is that discriminating the target lexome in a densely populated subspace of the lexicality is high, the system is in a state of greater uncertainty as many lexomes are co-activated with the targeted outcome. Importantly, if some part of the signal, e.g., English S, contributes to greater uncertainty, it is disadvantageous for both listener and speaker to extend its duration. All that extending its duration accomplishes is that uncertainty is maintained for a longer period of time. It makes more sense to reduce the duration of those parts of the signal that do not contribute to discriminating the targeted outcome from its competitors. These considerations led us to expect a negative correlation between activation diversity and S duration.

5 Results

We analyzed the log-transformed duration of S with a generalized additive mixed model (GAMM, Wood, 2006, 2011) with random intercepts for speaker and word. In addition to the five predictors derived from the NDL network, we controlled for the manner of the preceding and following segment by means of two factors, one for the preceding segment, one for the following segment (each with levels approximant, fricative, nasal, plosive, vowel and absent). We included the average speaking rate of the speaker (IndividualSpeakingRate) and the local speaking rate (LocalSpeakingRate) as control covariates.

The model we report here is the result of exploratory data analysis in which the initial model included all control predictors and the random effect factors, but no NDL measures. We then added in NDL measures step by step, testing for non-linearities and interactions. Model criticism of the resulting generalized additive mixed model (GAMM) revealed that the residuals deviated from normality. This was corrected for by refitting the model with a GAMM that assumes that the scaled residuals follow a t-distribution (Wood et al., 2016). The scaled t-distribution adds two further parameters to the model, a scaling parameter σ (estimated at 6.18) and a parameter for the degrees of freedom ν of the t-distribution (estimated at 0.29). Thus, for the present data, the residual error is characterized by $\epsilon/6.18 \sim t_{(0.29)}$. Table 4 and Figures 1–3 are based on this model.

As the present model is the result of exploratory data analysis, the p-values in Table 4, which all provide strong support for model terms with NDL predictors, cannot be interpreted as the long-run probability of false positives. One might apply a stringent Bonferroni correction, and we note here that the large t-values for NDL model terms easily survive a correction for 1,000 or even 10,000 tests. However, we prefer to interpret the p-values simply as a measure of surprise and an informal point measure of the relative degree of uncertainty about the parameter estimates.

Figure 1 presents the partial effect of PRIORMORPH. Larger priors go together with longer durations. This effect levels off slightly for larger priors. Apparently, inflectional lexomes with a stronger baseline activation tend to be articulated with longer durations. The 95% confidence interval (or more precisely, as GAMMs are empirical Bayes, the 95% credible interval) is narrow, especially for predictor values between 5 and 25, where most of the data points are concentrated.

Recall that PRIORMORPH has nine different values, one for each inflectional function of S. It is noteworthy that when we replace PRIORMORPH by a factor with the nine morphological functions as its levels, the model fit decreases (by 10 ML-score units) while at the same time the number of parameters increases by 7. The NDL prior for the inflectional functions, just by itself, already provides more precision for predicting the duration of English S. Further precision is gained by also considering the activation and activation diversity measures.

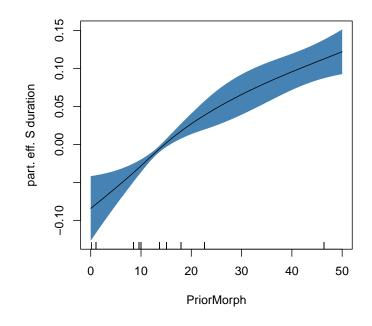


Figure 1: Partial effect of PRIORMORPH in the GAMM fit to S duration, with 95% confidence (credible) interval.

A. parametric coefficients	Estimate	Std. Error	t-value	p-value
Intercept	-2.9179	0.2294	-12.7173	< 0.0001
preceding = fricative	-0.0962	0.0299	-3.2151	0.0013
preceding = nasal	-0.1335	0.0233	-5.7229	< 0.0001
preceding = plosive	-0.1869	0.0150	-12.4229	< 0.0001
preceding = vowel	0.0106	0.0144	0.7318	0.4643
following = approximant	0.2839	0.1470	1.9315	0.0534
following = fricative	0.1036	0.1470	0.7048	0.4809
following = nasal	0.1089	0.1474	0.7390	0.4599
following = plosive	0.0850	0.1469	0.5785	0.5629
following = vowel	0.1310	0.1469	0.8919	0.3725
LocalSpeakingRate	-0.0463	0.0211	-2.1874	0.0287
${ m IndividualSpeakingRate}$	2.3873	0.6633	3.5990	0.0003
B. smooth terms	edf	Ref.df	F-value	p-value
te(ActFromBoundaryDiphone,				
ActDivFromBoundaryDiphone)	14.4458	16.9557	548.4375	< 0.0001
te(ActFromRemainingCues,				
ActDivFromRemainingCues,				
LocalSpeakingRate)	24.7081	32.1035	170.9787	< 0.0001
s(PriorMorph)	2.0235	2.3027	84.2267	< 0.0001
Random intercepts speaker	37.1278	38.0000	2118.9174	< 0.0001
Random intercepts word	458.5028	2280.0000	2190.5616	< 0.0001

Table 4: Summary of parametric and smooth terms in the generalized additive mixed model fit to the log-transformed acoustic duration of S as pronounced in the Buckeye corpus. The reference level for preceding and following manner of articulation is "absent".

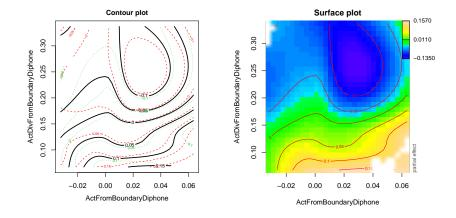


Figure 2: Partial effect in the GAMM fit to log-transformed S duration of the activation and activation diversity of the boundary diphone. In the right plot, deeper shades of blue indicate shorter acoustic durations, warmer shades of yellow denote longer durations. The left plot presents contour lines with 1SE confidence bands.

Figure 2 presents the partial effect of the interaction of ACTFROMBOUNDARYDI-PHONE and ACTDIVFROMBOUNDARYDIPHONE, which we modeled with a tensor product smooth. The left panel presents the contour lines with 1SE confidence intervals; the right panel shows the corresponding contour plot in color to facilitate interpretation, with darker shades of blue indicating shorter S duration, and warmer yellow colors denoting longer durations. The narrow confidence bands in the left panel indicate that there are real gradients in this regression surface, except for the upper left corner of the plotting region. For all activation values, we find that as the activation diversity increases, S duration decreases. Conversely, for most values of activation diversity, increasing the activation leads to larger S duration. Shortest S durations are found for larger (but not the largest) values of activation, and for activation diversities exceeding 0.2. The two boundary measures interact insofar as S duration is strongly reduced for high DIVLAST-DIPHONE in spite of high ACTLASTDIPHONE, as can be seen by the lake-like blue dip in the upper right quadrant of the plot. While smaller activation – and consequently reduced support – for the morphological function of S should result in shorter S durations, it seems as though greater certainty about the morphological function counterbalances the trend, resulting in longer S durations (bottom left quadrant of the plot).

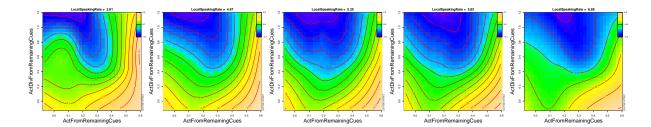


Figure 3: Tensor product smooth for the three-way interaction of ACTFROMREMAIN-INGCUES by ACTDIVFROMREMAININGCUES by local speaking rate. The regression surface for the two activation measures is shown for deciles 0.1, 0.3, 0.5, 0.7, and 0.9 of local speaking rate. Deeper shades of blue indicate shorter acoustic durations, warmer shades of yellow denote longer durations.

Figure 3 visualizes the three-way interaction of ACTFROMREMAININGCUES by ACT-DIVFROMREMAININGCUES by local speaking rate ⁷ The successive panels of Figure 3 present the odd deciles of local speaking rate (0.1, 0.3, 0.5, 0.7 and 0.9). The regression surface slowly morphs from one with long durations for high ACTDIVFROMREMAIN-INGCUES (left panel) to a surface with long durations only in the lower left corner. The general pattern for ACTDIVFROMREMAININGCUES is that S duration decreases as ACT-DIVFROMREMAININGCUES increases. For the lowest two deciles of local speech rate, this effect is absent for high values of ACTFROMREMAININGCUES. For ACTFROMREMAIN-INGCUES, we find that for lower values of ACTDIVFROMREMAININGCUES durations increase with activation. For higher activation diversities, this effect is U-shaped. The interaction pattern between the two predictors mirrors the one found in Figure 2.

6 Discussion

Plag et al. (2015b) reported that there are significant differences in the duration of English S as a function of the inflectional function realized by this exponent (see also Zimmermann, 2016b, Seyfarth et al., 2018). Plag et al. observed that these differences in acoustic duration challenge the dominant current theories of morphology. These theories, which have their roots in post-Bloomfieldian American structuralism, hold that the relation between form and meaning in complex words is best understood in terms of a calculus in which rules operate on bound and free morphemes as well as on phonological units such as syllables and feet. However, neither the units of this theory, nor configurations of these units, nor the rules operating on these units or ensembles thereof, can explain the observed differences in the duration of English S in an insightful way.

The present study explored whether the different durations of S can be understood as following from the extent to which words' phonological and collocational properties can discriminate between the inflectional functions expressed by the S. We quantified the discriminability of these inflectional functions with three measures derived from a wide learning discrimination network that was trained on the Buckeye corpus. The input features (cues) for this network were words' lexomes in a five word window centered on the S-bearing word and the diphones in the phonological forms of these lexomes. The

⁷Software for plotting confidence bands for these complex interactions is not available.

classes to be predicted from these cues (the outcomes) were the inflectional functions (inflectional lexomes) of the S.

Three measures derived from the network were predictive for the duration of S. A greater activation of a word's inflectional lexome (i.e., greater bottom-up support) predicted longer durations. A higher lexomic prior (i.e., a higher baseline activation or equivalently, a higher degree of entrenchment in the network) also predicted longer durations. Apparently, both the support for a word's inflectional function that is provided by that word's form and its collocational patterning, as well as the a priori baseline support for the word that accumulates over the course of learning, give rise to a prolonged acoustic signal. In other words, stronger support, both long-term and short-term, for an inflectional function leads to an enhanced signal. This finding dovetails well with lengthening of interfixes in Dutch and stronger fronting of vowels in Russian in proportion to paradigmatic support (Kuperman et al., 2006, Cohen, 2014b). Signal enhancement as a function of activation also replicates the findings of Tucker et al. (2018) for the stem vowel of regular verbs in the Buckeye corpus.

The study by Tucker et al. (2018) reported an opposing force on the duration of verbs' stem vowels: the activation diversity (the L1-norm of the activations of lexical outcomes). Activation diversity is a measure of lexicality. It assumes high values when the cues in the input are linked to many different outcomes. When an outcome is located in a dense lexico-semantic subspace, it is more difficult to discriminate the targeted outcome from its competitors. For auditory comprehension, we thus find that processing is slowed when activation diversity is high (Arnold et al., 2017). The flip side of the same coin is that in speech production, prolonging part of the acoustic signal, such as S, is dysfunctional when this signal increases the discrimination problem. A signal that is confusing cannot be unconfused by prolonging it. Prolongation will result only in lengthening a state of uncertainty, instead of contributing to resolving it. Importantly, a large activation diversity is dysfunctional not only for the listener, but also for the speaker. The auditory image that the speaker projects and aims to realize through articulation (Hickok, 2014) feeds back through the control loop to the semantic system. As a consequence, aspects of the speech signal that are problematic for the listener will also be problematic for the speaker.

Considered together, the three NDL measures indicate that the speaker has to balance two opposing forces. One force seeks to lengthen parts of the signal in the presence of strong bottom-up support and long-term expectations. The other force seeks to shorten parts of the signal that increase uncertainty. The NDL measures enable us to probe these forces. More importantly, our model illustrates that these two forces interact. When the bottom-up support for a morphological function is low, S durations turn out to be long when the uncertainty of the morphological function is reduced as well. However, a 'mechanical' model for the feedback loop from the auditory image to the semantic system is not yet within reach: We have to rely on generalized additive models to chart the details of the interplay of the opposing forces of certainty and uncertainty. What is clear, however, is that the hierarchies of post-Bloomfieldian morphology, which informed speech production models such as proposed by Dell (1986a) and Levelt et al. (1999a), are not capable of providing an explanation for the variation in the duration of S exponents in English. An error-driven wide learning network linking form and meaning is sufficient.

The framework of naive discriminative learning accepts that the language system is

to some degree 'chaotic'. Just as in weather systems, a butterfly flapping its wings in the Amazon can start a chain of events that cause a rainstorm in London (Lorenz, 1972), the cues that co-occur across learning events with cues that co-occur with cues of a target word can co-determine the discriminability of that target word; see Mulder et al. (2014) for an interpretation of the secondary family size effect along these lines.

Does this 'chaotic' explanation of non-random variation in S duration improve on an explanation that simply posits that different inflectional functions have different consequences for S duration? Rephrased statistically, does prediction accuracy increase when we replace a model with a factor for inflectional function (with 9 levels) with a model in which this factor is replaced with NDL measures? When we replace the factor inflection type by just the NDL prior, a numeric variable with 9 distinct values, model fit indeed improves, while at the same time model complexity decreases. Instead of needing 8 parameters for inflectional function, only a single parameter (the slope of the regression line) suffices. When the linearity assumption for the prior is relaxed, the required effective degrees of freedom is still well below 8.

What are the consequences of our findings for morphological theory and theories of speech production? First consider morphological theory. Here, we are confronted with a range of different approaches that rest on very different assumptions about the structure of words. Two major approaches are relevant in the context of the S problem. On the one hand, we have post-Bloomfieldian item-and-arrangement theories (IAA, Hockett, 1954) and generative offshoots thereof building on Chomsky and Halle (1968a). On the other hand, we have realizational theories such as word and paradigm morphology (WP) (Blevins, 2006). Both WP and IAA address how inflectional functions such as number and tense are expressed in speech. IAA posits that this expression is mediated by morphemes, i.e., the minimal units of a language that combine form and meaning. WP, on the other hand, rejects the usefulness of the morpheme as theoretical construct (see also Beard, 1977, Aronoff, 1994, Blevins, 2003, Matthews, 1974). Instead of constructing a calculus for building words out of morphemes, WP focuses on the paradigmatic relations between words, and holds that morphological systematicities are driven by certain paradigminternal mechanisms, for example proportional analogy. Naive discriminative learning provides an implementation for the proportional analogy of WP. For English S, this proportional analogy not only concerns, as we have seen, phonological analogy, but also includes collocational analogy.

It is less clear whether the present findings are compatible with IAA. Explanations within IAA can attribute an effect to representations for units, to configurations of such units as well as to the combinatorial rules that give rise to these configurations. Plag et al. (2015a) showed that the observed differences in the durations of English S cannot be explained in this way. However, IAA can assign conditional probabilities to units and configurations of units, and link the likelihood of an effect to such probabilities (see, among others Jurafsky et al., 2000, Aylett and Turk, 2004b, Gahl, 2008a, Bell et al., 2009a, Tremblay and Tucker, 2011, Cohen Priva, 2015a, Kleinschmidt and Jaeger, 2015). We cannot rule out that probabilities for inflectional functions that are properly conditioned on collocational and phonological distributional patterns will also predict the duration of English S. In the light of previous studies (Milin et al., 2017b, Tucker et al., 2018), however, we anticipate that such measures will underperform compared to discriminative measures. We note here that if measures such as, for instance, the probability of a

genitive plural conditioned on the two preceding and following words, are indeed found to be effective predictors, this would imply that the fine-tuning of the duration of S takes place after morphemes have been assembled into phrases. In other words, any fine-tuning of this kind must, within the generative framework, take place post-lexically.

Having outlined the implications of our findings for theoretical morphology, we next consider their implications for models of speech production. The literature on speech production is dominated by two models, those of Dell (1986a) and Levelt et al. (1999a). Both models take the framework of IAA as given, and propose mechanisms for assembling from morphemes and phonemes the form representations posited to drive articulation.

Dell's interactive activation model is set up in such a way that the activation of morphemes can be influenced by other words in the phrase. The paradigmatic effect of activation diversity, which we calculated for all inflectional functions that can be realized as S, however, cannot be captured by this model, as in most phrases only one, perhaps two of these inflectional functions are relevant. It is also unclear how effects of the NDL prior might be accounted for, as the model does not implement baseline activation levels. Furthermore, the activation measure in our learning model integrates evidence from all words in the 5-word window to the S, whereas in Dell's model inflectional morphemes receive activation only from an inflectional concept node.

The WEAVER model by Levelt et al. implements a strictly modular architecture, with a lemma layer separating morphemes from concepts. In this model, selection of the stem is handled by hard-wired links between lemmas' word forms one layer down in the model's hierarchy. The selection of a specific inflectional morpheme is driven by diacritical features associated with a word's lemma. Whether an inflectional suffix is selected depends on whether its corresponding diacritical feature is flagged as active. Since WEAVER explains frequency effects at the word form level, it might be possible to interpret the inflectional priors from the NDL network as the resting activation levels of the inflectional morphemes in WEAVER's form stratum. However, since the WEAVER model is not a learning model, each of the nine values of the NDL prior unavoidably become free parameters of the model. Furthermore, the way the priors are estimated in NDL, namely, by evaluating entrenchment across all diphones, is completely at odds with WEAVER'S modular design. Since WEAVER'S design precludes the possibility of neighborhood similarity effects — a prediction that has been shown to be incorrect (Vitevitch, 2002, Vitevitch and Stamer, 2006, Vitevitch, 2008) — it is unlikely that this model can be adapted to integrate discriminative information across the full lexicon. Furthermore, the cumulation of evidence from a word's context that naive discriminative learning captures by means of the activation and activation diversity measures is at odds with WEAVER's assumption that lexical assembly is driven only by a concept node in combination with inflectional diacritics.

The positive correlations of prior and activation with S duration run counter to the predictions of information theoretic accounts, according to which words and segments are realized shorter the less informative they are (Aylett and Turk, 2004a, Jaeger, 2010, Cohen Priva, 2015b). However, our results dovetail well with the Paradigmatic Signal Enhancement Hypothesis (Kuperman et al., 2006), which holds that the more probable an exponent is in a given paradigm, the longer it will be articulated (see also Ernestus and Baayen (2006) and Cohen (2014b)). Kuperman et al. observed that the duration of an interfix in Dutch compounds was proportional to its probability within the left

constituent family of the compound. For English S, it is the set of inflectional lexomes that S realises that constitute the paradigm within which both support and uncertainty are evaluated.

We conclude with placing the present findings in a broader perspective. Speakers tend to smooth articulatory gestures across junctures, resulting in a variety of forms of assimilation. Simplification of articulatory gestures can give rise to substantial reduction of spoken words compared to dictionary norms (Ernestus, 2000, Johnson, 2004b, Ernestus et al., 2002, Arnold et al., 2017). How exactly words are realized in speech depends on the interplay of many factors, including audience design (Lindblom, 1990), minimization of effort (Zipf, 1949), information density management (Aylett and Turk, 2004a, Jaeger, 2010, Bell et al., 2009b), articulatory proficiency (Tomaschek et al., 2018b,a), speech rhythm (Ernestus and Smith, 2018), and paradigmatic enhancement (Kuperman et al., 2006, Cohen, 2014b). To this list, the present study adds "discrimination management" for inflectional functions (see also Tucker et al., 2018). When an exponent such as S provides strong support for the targeted inflectional lexome (gauged by NDL activations and priors), it is articulated with longer duration. When S fails as discriminative cue, and instead creates uncertainty about the intended inflectional function by providing support for many different such functions, its duration is decreased. Energy is not invested in a signal that creates confusion instead of clarity. It is well known that segments can have different functional load, and Wedel et al. (2013) have shown that a high functional load inhibits the loss of phonological contrasts. Wedel et al.'s study is based on minimal pairs. The measures derived from naive discriminative learning offer the researcher new tools that probe language structure at a much more fine-grained level than is possible with minimal pairs. Thanks to these tools, we can now begin to further improve our understanding of how functional load modulates segment duration.

References

- Arnold, D., Tomaschek, F., Lopez, F., Sering, T., and Baayen, R. H. (2017). Words from spontaneous conversational speech can be recognized with human-like accuracy by an error-driven learning algorithm that discriminates between meanings straight from smart acoustic features, bypassing the phoneme as recognition unit. *PLOS ONE*, 12(4):e0174623.
- Aronoff, M. (1994). Morphology by Itself: Stems and Inflectional Classes. The MIT Press, Cambridge, Mass.
- Aylett, M. and Turk, A. (2004a). The smooth signal redundancy hypothesis: a functional explanation for relationships between redundancy, prosodic prominence, and duration in spontaneous speech. *Language and Speech*, 47:31–56.
- Aylett, M. and Turk, A. (2004b). The smooth signal redundancy hypothesis: a functional explanation for relationships between redundancy, prosodic prominence, and duration in spontaneous speech. *Language and Speech*, 47:31–56.
- Baayen, R. H., Milin, P., Filipović Durdević, D., Hendrix, P., and Marelli, M. (2011).

An amorphous model for morphological processing in visual comprehension based on naive discriminative learning. *Psychological Review*, 118:438–482.

- Baayen, R. H., Milin, P., and Ramscar, M. (2016a). Frequency in lexical processing. Aphasiology, 30(11):1174–1220.
- Baayen, R. H., Shaoul, C., Willits, J., and Ramscar, M. (2016b). Comprehension without segmentation: A proof of concept with naive discriminative learning. *Language*, *Cognition, and Neuroscience*, 31(1):106–128.
- Bates, D. M., Mächler, M., Bolker, B., and Walker, S. (2015). Fitting linear mixed-effects models using lme4. *Journal of Statistical Software*, 67(1):1–48.
- Beard, R. (1977). On the extent and nature of irregularity in the lexicon. *Lingua*, 42:305–341.
- Bell, A., Brenier, J. M., Gregory, M., Girand, C., and Jurafsky, D. (2009a). Predictability effects on durations of content and function words in conversational English. *Journal* of Memory and Language, 60(1):92–111.
- Bell, A., Brenier, J. M., Gregory, M., Girand, C., and Jurafsky, D. (2009b). Predictability effects on durations of content and function words in conversational english. *Journal* of Memory and Language, 60(1):92–111.
- Bell, A., Jurafsky, D., Fosler-Lussier, E., Girand, C., Gregory, M., and Gildea, D. (2003a). Effects of disfluencies, predictability, and utterance position on word form variation in English conversation. *Journal of the Acoustical Society of America*, 113:1001–1024.
- Bell, E., Jurafsky, D., Fosler-Lussier, E., Girand, C., Gregory, M., and Gildea, D. (2003b). Effects of Disfluencies, Predictability, and Utterance Position on Word Form Variation in English Conversation. *Journal of the Acoustical Society of America*, 113(2):1001– 1024.
- Ben Hedia, S. and Plag, I. (2017). Gemination and degemination in English prefixation: Phonetic evidence for morphological organization. *Journal of Phonetics*, 62:34–49.
- Bergmann, P. (2015). Morphologisch komplexe Wo "rter im Morphologisch komplexe Wo "rter im Deutschen: Prosodische Struktur und phonetische Realisierung: Habilitationsschrift, Albert-Ludwigs-Universität Freiburg.
- Bermúdez-Otero, R. (2018). Stratal phonology. In Hannahs, S. J. and Bosch, A., editors, *Routledge handbook of phonological theory*, pages 100–134. Routledge, London, UK.
- Blazej, L. J. and Cohen-Goldberg, A. M. (2015). Can we hear morphological complexity before words are complex? Journal of experimental psychology. Human perception and performance, 41(1):50–68.
- Blevins, J. P. (2003). Stems and paradigms. Language, 79:737–767.
- Blevins, J. P. (2006). Word-based morphology. Journal of Linguistics, 42(03):531–573.

- Blevins, J. P., Ackerman, F., and Malouf, R. (2016). Morphology as an adaptive discriminative system. In Harley, H. and Siddiqi, D., editors, *Morphological metatheory*, pages 271–301. John Benjamins, Amsterdam and Philadelphia.
- Bybee, J. L. (2001). *Phonology and language use*. Cambridge University Press, Cambridge.
- Chomsky, N. and Halle, M. (1968a). *The sound pattern of English*. Harper and Row, New York.
- Chomsky, N. and Halle, M. (1968b). *The sound pattern of English*. Harper and Row, New York.
- Cohen, C. (2014a). Combining structure and usage patterns in morpheme production: Probabilistic eCombining structure and usage patterns in morpheme production: Probabilistic effects of sentence context and inflectional paradigms. PhD dissertation, University of California, Berkeley.
- Cohen, C. (2014b). Probabilistic reduction and probabilistic enhancement. *Morphology*, 24(4):291–323.
- Cohen Priva, U. (2015a). Informativity affects consonant duration and deletion rates. Laboratory Phonology, 6(2):243–278.
- Cohen Priva, U. (2015b). Informativity affects consonant duration and deletion rates. Laboratory Phonology, 6(2):243–278.
- Dell, G. (1986a). A spreading-activation theory of retrieval in sentence production. *Psy-chological review*, 93(3):283–321.
- Dell, G. (1986b). A Spreading-Activation Theory of Retrieval in Sentence Production. Psychological Review, 93:283–321.
- Drager, K. (2011). Sociophonetic variation and the lemma. *Journal of Phonetics*, 39(4):694–707.
- Ernestus, M. (2000). Voice assimilation and segment reduction in casual Dutch. A corpusbased study of the phonology-phonetics interface. LOT, Utrecht.
- Ernestus, M. and Baayen, R. H. (2006). The functionality of incomplete neutralization in Dutch. The case of past-tense formation. *Laboratory Phonology*, 8:27–49.
- Ernestus, M., Baayen, R. H., and Schreuder, R. (2002). The recognition of reduced word forms. *Brain and Language*, 81:162–173.
- Ernestus, M. and Smith, R. (2018). Qualitative and quantitative aspects of phonetic variation in Dutch eigenlijk. In Cangemi, F., Clayards, M., Niebuhr, O., Schuppler, B., and Zellers, M., editors, *Rethinking reduction*. De Gruyter, Berlin – New York.
- Gahl, S. (2008a). Time and thyme are not homophones: The effect of lemma frequency on word durations in spontaneous speech. *Language*, 84(3):474–496.

- Gahl, S. (2008b). Time and thyme are not homophones: The effect of lemma frequency on word durations in spontaneous speech. *Language*, 84(3):474–496.
- Gahl, S. and Yu, A. C. L., editors (2006). The Linguistic Review: Special Issue on Exemplar-based Models in Linguistics, volume 23.
- Goldinger, S. D. (1998). Echoes of echos? An episodic theory of lexical access. Psychological Review, 105(2):251–279.
- Hay, J. (2007). The phonetics of un-. In Munat, J., editor, *Lexical creativity, texts and contexts*, pages 39–57. Benjamins, Amsterdam / Philadelphia.
- Hay, J. B. (2002). From speech perception to morphology: Affix-ordering revisited. Language, 78:527–555.
- Hay, J. B. (2003). *Causes and Consequences of Word Structure*. Routledge, New York and London.
- Hay, J. B. and Baayen, R. H. (2002). Parsing and productivity. In Booij, G. and Van Marle, J., editors, *Yearbook of Morphology 2001*, pages 203–235. Kluwer Academic Publishers, Dordrecht.
- Hendrix, P. (2015). Experimental explorations of a discrimination learning approach to language processing. PhD thesis, University of Tübingen.
- Hickok, G. (2014). The architecture of speech production and the role of the phoneme in speech processing. Language, Cognition and Neuroscience, 29(1):2–20.
- Hockett, C. (1954). Two models of grammatical description. Word, 10:210–231.
- Jaeger, F. (2010). Redundancy and reduction: Speakers manage syntactic information density. *Cognitive Psychology*, 61:23–62.
- Johnson, K. (2004a). Massive reduction in conversational American English. In Spontaneous speech: data and analysis. Proceedings of the 1st session of the 10th international symposium, pages 29–54, Tokyo and Japan.
- Johnson, K. (2004b). Massive reduction in conversational American English. In Spontaneous speech: data and analysis. Proceedings of the 1st session of the 10th international symposium, pages 29–54, Tokyo, Japan. The National International Institute for Japanese Language.
- Jurafsky, D., Bell, A., and Girand, C. (2000). The Role of the Lemma in Form Variation. Laboratory Phonology, 7:3–34.
- Jurafsky, D., Bell, A., Girand, C., et al. (2002). The role of the lemma in form variation. Papers in laboratory phonology VII.
- Jurafsky, D., Bell, A., Gregory, M., and Raymond, W. (2001a). Probabilistic relations between words: Evidence from reduction in lexical production. In Bybee, J. and Hopper, P., editors, *Frequency and the emergence of linguistic structure*, pages 229– 254. Benjamins, Amsterdam.

- Jurafsky, D., Bell, A., Gregory, M., and Raymond, W. D. (2001b). Probabilistic relations between words: Evidence from reduction in lexical production. In Bybee, J. and Hopper, P. J., editors, *Frequency and the emergence of linguistic structure*, pages 229– 254. Benjamins, Amsterdam.
- Jurafsky, D., Bell, A., Gregory, M., and Raymond, W. D. (2001c). The effect of language model probability on pronunciation reduction. In *Proceedings of the 2001 IEEE* Conference on Acoustics, Speech, and Signal Processing, pages 801–804. IEEE.
- Kalman, R. E. (1960). A new approach to linear filtering and prediction problems. Journal of basic Engineering, 82(1):35–45.
- Kamin, L. J. (1969). Predictability, surprise, attention, and conditioning. In Campbell, B. A. and Church, R. M., editors, *Punishment and Aversive Behavior*, pages 276–296. Appleton-Century-Crofts, New York.
- Keating, P. A. (2006). Phonetic encoding of prosodic structure. In Harrington, J. and Tabain, M., editors, Speech production: Models, phonetic processes, and techniques, pages 167–186. Psychology Press, New York.
- Kemps, R., Ernestus, M., Schreuder, R., and Harald Baayen, R. (2005a). Prosodic cues for morphological complexity: The case of Dutch plural nouns. *Memory & Cognition*, 33(3):430–446.
- Kemps, R. J. J. K., Wurm, L. H., Ernestus, M., Schreuder, R., and Baayen, R. H. (2005b). Prosodic cues for morphological complexity in Dutch and English. *Language and Cognitive Processes*, 20(1-2):43–73.
- Kiparsky, P. (1982). From cyclic phonology to lexical phonology. In van der Hulst, H. and Smith, N., editors, *The structure of phonological representations*, pages 131–176. Foris, Dordrecht.
- Kleinschmidt, D. F. and Jaeger, T. F. (2015). Robust speech perception: Recognize the familiar, generalize to the similar, and adapt to the novel. *Psychological Review*, 122(2):148.
- Kuperman, V., Pluymaekers, M., Ernestus, M., and Baayen, H. (2007). Morphological predictability and acoustic salience of interfixes in Dutch compounds. JASA, 121:2261– 2271.
- Kuperman, V., Pluymaekers, M., Ernestus, M., and Baayen, R. H. (2006). Morphological predictability and acoustic salience of interfixes in Dutch compounds. JASA, 122:2018– 2024.
- Landauer, T. and Dumais, S. (1997). A solution to Plato's problem: The latent semantic analysis theory of acquisition, induction and representation of knowledge. *Psychological Review*, 104(2):211–240.
- Lee-Kim, S.-I., Davidson, L., and Hwang, S. (2013). Morphological effects on the darkness of English intervocalic /l/. *Laboratory Phonology*, 4(2):475–511.

- Levelt, W., Roelofs, A., and Meyer, A. S. (1999a). A theory of lexical access in speech production. *Behavioral and Brain Sciences*, 22:1–38.
- Levelt, W. J. M., Roelofs, A., and Meyer, A. S. (1999b). A theory of lexical access in speech production. *Behavioral and Brain Sciences*, 22:1–38.
- Levelt, W. J. M. and Wheeldon, L. R. (1994). Do speakers have access to a mental syllabary. *Cognition*, 50:239–269.
- Lindblom, B. (1990). Explaining phonetic variation: A sketch of the H&H theory. In Hardcastle, W. and Marchal, A., editors, Speech production and speech modeling, pages 403–440. Kluwer, Dordrecht.
- Lorenz, E. (1972). Predictability. Paper presented at the 139th AAAS meeting.
- Losiewicz, B. L. (1992). The effect of frequency on linguistic morphology. University of Texas, PhD dissertation. Austin, TX.
- Lund, K. and Burgess, C. (1996). Producing high-dimensional semantic spaces from lexical co-occurrence. Behaviour Research Methods, Instruments, and Computers, 28(2):203–208.
- Marsolek, C. J. (2008). What antipriming reveals about priming. Trends in Cognitive Science, 12(5):176–181.
- Matthews, P. H. (1974). Morphology. An Introduction to the Theory of Word Structure. Cambridge University Press, London.
- Mikolov, T., Sutskever, I., Chen, K., Corrado, G. S., and Dean, J. (2013). Distributed representations of words and phrases and their compositionality. In *Advances in neural information processing systems*, pages 3111–3119.
- Milin, P., Divjak, D., and Baayen, R. H. (2017a). A learning perspective on individual differences in skilled reading: Exploring and exploiting orthographic and semantic discrimination cues. Journal of Experimental Psychology: Learning, Memory, and Cognition.
- Milin, P., Feldman, L. B., Ramscar, M., Hendrix, P., and Baayen, R. H. (2017b). Discrimination in lexical decision. *PLOS-one*, 12(2):e0171935.
- Mulder, K., Dijkstra, T., Schreuder, R., and Baayen, R. H. (2014). Effects of primary and secondary morphological family size in monolingual and bilingual word processing. *Journal of Memory and Language*, 72:59–84.
- Nespor, M. and Vogel, I. (2007). *Prosodic phonology*. Walter de Gruyter, Berlin, New York.
- Pierrehumbert, J. B. (2001). Exemplar dynamics: Word frequency, lenition and contrast. In Bybee, J. and Hopper, P. J., editors, *Frequency and the emergence of linguistic structure*, pages 137–158. Benjamins, Amsterdam.

- Pierrehumbert, J. B. (2002). Word-specific phonetics. In Gussenhoven, C. and Warner, N., editors, *Laboratory Phonology VII*, pages 101–140. Mouton de Gruyter, Berlin.
- Plag, I. (2018). Word-formation in English: 2nd edition. Cambridge University Press, Cambridge.
- Plag, I. and Ben Hedia, S. (2018). The phonetics of newly derived words: Testing the effect of morphological segmentability on affix duration. In Arndt-Lappe, S., Braun, A., Moulin, C., and Winter-Froemel, E., editors, *Expanding the Lexicon: Linguistic Innovation, Morphological Productivity, and the Role of Discourse-related Factors*, pages 93–116. de Gruyter Mouton, Berlin, New York.
- Plag, I., Homann, J., and Kunter, G. (2015a). Homophony and morphology: The acoustics of word-final S in English. *Journal of Linguistics*, pages 1–36.
- Plag, I., Homann, J., and Kunter, G. (2015b). Homophony and morphology: The acoustics of word-final s in english. *Journal of Linguistics*, pages 1–36.
- Pluymaekers, M., Ernestus, M., and Baayen, R. H. (2005a). Articulatory planning is continuous and sensitive to informational redundancy. *Phonetica*, 62:146–159.
- Pluymaekers, M., Ernestus, M., and Baayen, R. H. (2005b). Lexical Frequency and Acoustic Reduction in Spoken Dutch. Journal of the Acoustical Society of America, 118(4):2561–2569.
- Ramscar, M., Dye, M., and Klein, J. (2013a). Children value informativity over logic in word learning. *Psychological Science*, 24(6):1017–1023.
- Ramscar, M., Dye, M., and McCauley, S. M. (2013b). Error and expectation in language learning: The curious absence of mouses in adult speech. *Language*, 89(4):760–793.
- Ramscar, M., Dye, M., Popick, H. M., and O'Donnell-McCarthy, F. (2011). The enigma of number: Why children find the meanings of even small number words hard to learn and how we can help them do better. *PloS one*, 6(7):e22501.
- Ramscar, M., Hendrix, P., Shaoul, C., Milin, P., and Baayen, R. H. (2014). Nonlinear dynamics of lifelong learning: the myth of cognitive decline. *Topics in Cognitive Science*, 6:5–42.
- Ramscar, M., Sun, C. C., Hendrix, P., and Baayen, R. H. (2017). The mismeasurement of mind: Life-span changes in paired-associate-learning scores reflect the "cost" of learning, not cognitive decline. *Psychological Science*. https://doi.org/10.1177/0956797617706393.
- Ramscar, M. and Yarlett, D. (2007). Linguistic self-correction in the absence of feedback: A new approach to the logical problem of language acquisition. *Cognitive Science*, 31(6):927–960.
- Ramscar, M., Yarlett, D., Dye, M., Denny, K., and Thorpe, K. (2010). The effects of feature-label-order and their implications for symbolic learning. *Cognitive Science*, 34(6):909–957.

- Rescorla, R. A. (1988). Pavlovian conditioning. It's not what you think it is. *American Psychologist*, 43(3):151–160.
- Rescorla, R. A. and Wagner, A. R. (1972). A theory of Pavlovian conditioning: Variations in the effectiveness of reinforcement and nonreinforcement. In Black, A. H. and Prokasy, W. F., editors, *Classical conditioning II: Current research and theory*, pages 64–99. Appleton Century Crofts, New York.
- Rose, D. (2017). Predicting plurality: An examination of the effects of morphological predictability on the learning and realization of bound morphemes. PhD Dissertation, University of Canterbury, Christchurch.
- Rosenblatt, F. (1962). Principles of neurodynamics. Spartan Book.
- Seidenberg, M. (1987). Sublexical structures in visual word recognition: Access units or orthographic redundancy. In Coltheart, M., editor, Attention and Performance XII, pages 245–264. Lawrence Erlbaum Associates, Hove.
- Sering, K., Weitz, M., Kuenstle, D., and Schneider, L. (2018a). Pyndl: Naive discriminative learning in python.
- Sering, T., Milin, P., and Baayen, R. H. (2018b). Language comprehension as a multiple label classification problem. *Statistica Neerlandica*, pages 1–15.
- Seyfarth, S., Garellek, M., Gillingham, G., Ackerman, F., and Malouf, R. (2017). Acoustic differences in morphologically-distinct homophones. *Language, Cognition and Neuro*science, 88(2):1–18.
- Seyfarth, S., Garellek, M., Gillingham, G., Ackerman, F., and Malouf, R. (2018). Acoustic differences in morphologically-distinct homophones. *Language*, *Cognition and Neuro*science, 33(1):32–49.
- Shafaei Bajestan, E. and Baayen, R. H. (2018). Wide learning for auditory comprehension. In Abstract submitted for Interspeech.
- Shaoul, C., Schilling, N., Bitschnau, S., Arppe, A., Hendrix, P., and Baayen, R. H. (2014). NDL2: Naive Discriminative Learning. R package version 1.901, development version available upon request.
- Shaoul, C. and Westbury, C. (2010). Exploring lexical co-occurrence space using hidex. Behavior Research Methods, 42(2):393–413.
- Smith, R., Baker, R., and Hawkins, S. (2012). Phonetic detail that distinguishes prefixed from pseudo-prefixed words. *Journal of Phonetics*, 40(5):689–705.
- Tomaschek, F., Arnold, D., Bröker, F., and R. Baayen, R. H. (2018a). Lexical frequency co-determines the speed-curvature relation in articulation. *Journal of Phonetics*.
- Tomaschek, F., Hendrix, P., and Baayen, R. H. (2017). Strategies for managing collinearity in multivariate linguistic data. *Submitted for publication*.

- Tomaschek, F., Tucker, B., and Baayen, R. H. (2018b). Practice makes perfect: The consequences of lexical proficiency for articulation. *Linguistic Vanguard*, page to appear.
- Torreira, F. and Ernestus, M. (2009). Probabilistic effects on French [t] duration. In *INTERSPEECH*, pages 448–451.
- Tremblay, A., Derwing, B., Libben, G., and Westbury, C. (2011). Processing advantages of lexical bundles: Evidence from self-paced reading and sentence recall tasks. *Language Learning*.
- Tremblay, A. and Tucker, B. V. (2011). The effects of n-gram probabilistic measures on the recognition and production of four-word sequences. *The Mental Lexicon*, 6(2):302–324.
- Tucker, B. V., Sims, M., and Baayen, R. H. (2018). Opposing forces on acoustic duration. Submitted for publication.
- Vitevitch, M. S. (2002). The influence of phonological similarity neighborhoods on speech production. Journal of Experimental Psychology: Learning, Memory and Cognition, 28(4):735–747.
- Vitevitch, M. S. (2008). What can graph theory tell us about word learning and lexical retrieval? *Journal of Speech, Language and Hearing Research*, 51(2):408.
- Vitevitch, M. S. and Stamer, M. K. (2006). The curious case of competition in Spanish speech production. Language and Cognitive Processes, 21(6):760–770.
- Wagner, A. R. and Rescorla, R. A. (1972). Inhibition in Pavlovian conditioning: Application of a theory. In Boakes, R. A. and Halliday, M. S., editors, *Inhibition and learning*, pages 301–336. Academic Press, New York.
- Walsh, L., Hay, J., Hay Jen, Bent Derek, Grant, L., King, J., Millar, P., Papp, V., and Watson, K. (2013). The UC QuakeBox Project: Creation of a community-focused research archive. New Zealand English Journal, 27:20–32.
- Walsh, T. and Parker, F. (1983). The duration of morphemic and non-morphemic /s/ in English. *Journal of Phonetics*, 11:201–206.
- Wedel, A., Kaplan, A., and Jackson, S. (2013). High functional load inhibits phonological contrast loss: A corpus study. *Cognition*, 128(2):179–186.
- Weingarten, R., Nottbusch, G., and Will, U. (2004). Morphemes, syllables and graphemes in written word production. In Pechmann, T. and Habel, C., editors, *Multidisciplinary* approaches to speech production, pages 529–572. Mouton de Gruyter, Berlin.
- Widrow, B. and Hoff, M. E. (1960). Adaptive switching circuits. 1960 WESCON Convention Record Part IV, pages 96–104.
- Wood, S. N. (2006). Generalized Additive Models. Chapman & Hall/CRC, New York.

- Wood, S. N. (2011). Fast stable restricted maximum likelihood and marginal likelihood estimation of semiparametric generalized linear models. *Journal of the Royal Statistical Society (B)*, 73:3–36.
- Wood, S. N., Pya, N., and Säfken, B. (2016). Smoothing parameter and model selection for general smooth models. *Journal of the American Statistical Association: Theory* and Methods, 111(516):1548–1575.
- Zimmermann, J. (2016a). Morphological status and acoustic realization: Findings from New Zealand English. In Carignan, C. and Tyler, M. D., editors, Proceedings of the 16th Australasian International Conference on Speech Science and Technology, 6-9 December 2016, Parramatta, Australia. University of Western Sydney, Sydney.
- Zimmermann, J. (2016b). Morphological status and acoustic realization: Findings from New Zealand English. In Carignan, C. and Tyler, M. D., editors, Proceedings of the 16th Australasian International Conference on Speech Science and Technology, 6–9 December 2016, Parramatta, Australia. University of Western Sydney, Sydney.
- Zipf, G. K. (1929). Relative frequency as a determinant of phonetic change. Harvard Studies in Classical Philology, 15:1–95.
- Zipf, G. K. (1949). Human Behavior and the Principle of the Least Effort. An Introduction to Human Ecology. Hafner, New York.

A NDL: Rescorla-Wagner equations

Technically, the Rescorla-Wagner equations are closely related to the perceptron (Rosenblatt, 1962) and adaptive learning in electrical engineering (Widrow and Hoff, 1960). The Rescorla-Wagner equations estimate the association strength, henceforth weights \mathcal{W} , between input units \mathcal{C} , with $\mathcal{C} \in c_k, k = 1, 2, ..., K$, henceforth cues, and a set of output units \mathcal{O} , with $\mathcal{O} \in o_n, n = 1, 2, ..., N$, henceforth outcomes.

During learning, each outcome \mathcal{O}_j is defined by a set of cues, henceforth *cue set* \mathcal{CS}_{Ω} . Usually, q equals j. Since j also represents the position of \mathcal{O} in the weight matrix, we use q as a pointer to the associated \mathcal{O}_j .

The size of the weight matrix increases incrementally during learning whenever new subsets of cues and outcomes are encountered. After training, the Rescorla-Wagner network will be defined by a $K \times N$ weight matrix, where K represents the total number of unique cues encountered during learning and N represents the total number of encountered unique outcomes during learning.

At a given *learning event* $L_t, t = 1, 2, ..., T$, weights are adapted on the connections from the inputs present during the learning event t, henceforth the cues $C_t(C_t \subseteq C)$, to all of the outcomes $\mathcal{O}_{1,...,t}$ that have been encountered at least once during any of the learning events 1, 2, ..., t - 1. The outcomes present at learning event L_t are denoted by $\mathcal{O}_t(\mathcal{O}_t \subseteq \mathcal{O})$. The weight between cue c_i and outcome o_j at the end of the learning event t is given by

$$w_{ij}^{(t)} = w_{ij}^{(t-1)} + \Delta w_{ij}^{(t-1)}, \tag{1}$$

 Δw_{ii}^{t-1} is calculated by the Rescorda-Wagner equations:

$$\Delta w_{ij}^{(t-1)} = \begin{cases} a) \ 0 & \text{if } c_i \notin \mathcal{C}_t, \\ b) \ \alpha_i \beta_j \left(\lambda - \sum_m \mathbf{I}_{[c_m \in \mathcal{C}_t]} w_{mj}^{(t-1)} \right) & \text{if } c_i \in \mathcal{C}_t \land \ o_j \in \mathcal{O}_j, \\ c) \ \alpha_i \beta_j \left(0 - \sum_m \mathbf{I}_{[c_m \in \mathcal{C}_t]} w_{mj}^{(t-1)} \right) & \text{if } c_i \in \mathcal{C}_t \land \ o_j \notin \mathcal{O}_j \land o_j \in \mathcal{O}_{1,\dots,t-1}, \\ d) \ 0 & \text{otherwise.} \end{cases}$$
(2)

The Rescorla-Wagner equations define four conditions which define adaptation strength $\Delta w_{ij}^{(t-1)}$ on the efferent weights in learning event t. The maximum learnability, λ , was set to 1.0 in all our calculations, while cue and outcome salience, α_i and β_j , were set to 0.1. The four conditions in equation 2 define the following states:

- 1. if the *i*-th cue is not an element of the active cues C_t during the event L_t , $\Delta w_{ij}^{(t-1)}$ equals to zero and none of its efferent weights are adapted.
- 2. If the *i*-th cue is an element of the active cues in a learning event C_t , the connection to o_j is strengthened if o_j is also present in the event *t* by subtracting the sum of the weights across all cues in C_t from λ . As a result, Δw_{ij}^{t-1} is inversely proportional to the number of present cues. *I* is the indicator operator, which evaluates to 1 if its argument in square brackets is true, and to zero otherwise. *m* indexes the cues in C_t .
- 3. If o_j is not present, but has been encountered during some previous learning event, the strength of the connection between c_i weight and o_j is reduced by subtracting the sum of the weights across all cues in C_t from 0. As a result, Δw_{ij}^{t-1} is proportional to the number of present cues.
- 4. If none of the three above conditions is true, $\Delta w_{ij}^{(t-1)}$ equals to zero. This is especially the case when an outcome is encountered which was not present in any of the previous learning events.